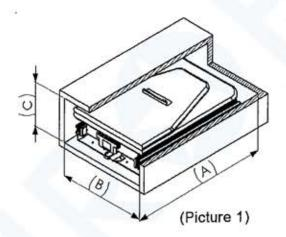
EUR

1. DIMENSION REQUIREMENT,

Closet Drawer Dimension Requirement (see picture 1)

Item No.	Description	A×B×C
IB-01	Wood Top Ironing Board	440mm x 320mm x
	**	165mm

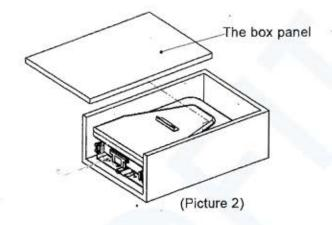


2. INSTALLATION PROCEDURE

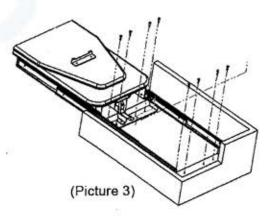
Step one: Take off the top board of the closet drawer(see picture 2)

EUROFIT[®]

Pull Out Iron Board (IB-01) Colour: Grey Load Capacity: 45kg



Step two: Open the ironing board by pulling the handle, keep all assembling holes on the brackets exposed, and then fix the ironing board on the proper position by 8 pieces M4 wood screws. (see picture 3)



Step three: Close the Ironing Board by pushing the handle and move

back the top board of the drawer.