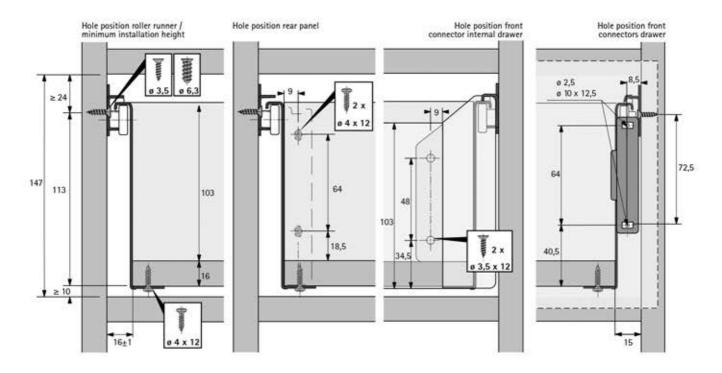
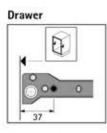


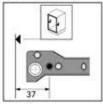
Planning dimensions

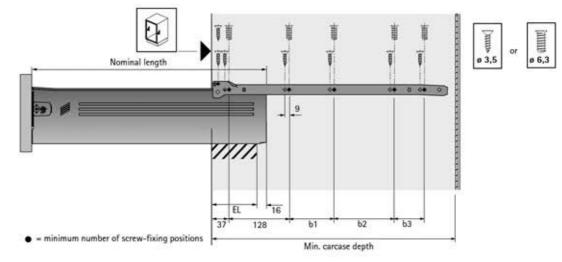


Lengthwise cross-section



Internal drawer





Nominal length mm	Hole spacing b1 mm	Hole spacing b2 mm	Hole spacing b3 mm	Extension loss EL mm	Minimum carcase depth drawer mm	Minimum carcase depth internal drawer mm
250	64			85	260	269
350	96	64		85	360	369
400	96	96	32	85	410	419
450	96	128	32	95	460	469
500	96	128	64	100	510	519
550	96	128	128	110	560	569